

Crypto Market Sizing
Global Crypto Owners Reaching 300M

January 2022



Research and Insights



Head of Research and Insights Henry Hon PhD, CFA



Research Manager Kevin Wang



Senior Research Analyst Michael Bolger



Research Analyst William Wu



Research Editor Joy Zhou



RESEARCH DISCLAIMER

This report alone must not be taken as the basis for investment decisions. Users shall assume the entire risk of any use made of it. The information provided is merely complementary and does not constitute an offer, solicitation for the purchase or sale of any financial instruments, inducement, promise, guarantee, warranty, or an official confirmation of any transactions or contract of any kind.

The views expressed herein are based solely on information available publicly, internal data or information from other reliable sources believed to be true. This report includes projections, forecasts and other predictive statements which represent Crypto.com's assumptions and expectations in the light of currently available information. Such projections and forecasts are made based on industry trends, circumstances and factors involving risks, variables and uncertainties. Opinions expressed herein are our current opinions as of the date appearing on the report only.

No representations or warranties have been made to the recipients as to the accuracy or completeness of the information, statements, opinions or matters (express or implied) arising out of, contained in or derived from this report or any omission from this document. All liability for any loss or damage of whatsoever kind (whether foreseeable or not) which may arise from any person acting on any information and opinions contained in this report or any information which is made available in connection with any further enquiries, notwithstanding any negligence, default or lack of care, is disclaimed.

This report is not meant for public distribution. Reproduction or dissemination, directly or indirectly, of research data and reports of Crypto.com in any form, is prohibited except with the written permission of Crypto.com. Persons into whose possession the reports may come are required to observe these restrictions.



Contents

Executive Summary	5
1. Introduction	6
2. Results	8
BTC Calculation Table	8
ETH Calculation Table	9
Final Aggregation	9
Trends	10
3. Global Crypto Users to Reach 1 Billion by the End of 2022	17
4. Limitation and Caveats	18
References	19



Executive Summary

- We expect the number of global crypto owners to reach 1 billion by the end of 2022. Global crypto population has increased by +178% in 2021, rising from 106 million in January to **295 million** in December.
- The overall adoption growth in the second half of 2021 is 37.5%, 13% higher than the same period in 2020 (33.3%), suggesting an accelerated adoption rate year-on-year.
- Unlike the trend of the first half 2021, Bitcoin drove the growth and outperformed Ethereum adoption in the latter half. Bitcoin also gained market share during Q3-Q4 from altcoins.
- The weakness of Ethereum adoption may result from the emergence of Ethereum competitors like Terra and Avalanche together with the Layer 2 solutions that bridged assets away from Ethereum to other chains.



1. Introduction

We have regularly updated our on-chain market sizing estimates to witness the world transition toward cryptocurrencies since the <u>first edition</u> of 'Measuring Global Crypto Users' in June 2020. The report's updated methodology combines on-chain data with blended parameters to estimate the number of global crypto owners. The crypto adoption reached milestones with the number of crypto owners at 106 million (January 2021), 221 million (June 2021) and 295 million (December 2021).

Crypto adoption was remarkable in the first half of 2021. Heavyweight institutions, such as Tesla and Mastercard, took steps to embrace cryptocurrency. In March, Visa collaborated with Crypto.com to settle payments in crypto. Furthermore, El Salvador introduced legislation that will make it the world's first sovereign nation to adopt Bitcoin as legal tender.

In the second half of 2021, crypto adoption remained sustainable. The overall adoption growth in the second half of 2021 was 37.5%, 13% higher than in the same period in 2020 (33.3%). There was more and more discussion of crypto in the community (e.g. 'The B Word' event), which functioned as a catalyst for the wider public. Furthermore, institutional adoption also allowed their clients to diversify assets. In summary, crypto cannot be ignored.

In this report, we dynamically updated the parameters below. If you are interested in learning more about the methodology, please view the previous report <u>here</u>.

Item	Description
r BTC deposit	The rate of users depositing BTC from one exchange to another
r ETH deposit	The rate of users depositing ETH from one exchange to another
r _{ВТС&ЕТН}	The ratio of users holding both BTC and ETH
$r_{\overline{\scriptscriptstyle BTC\Ð}}$	The ratio of users owning neither BTC nor ETH
Exchanges	The exchanges included in our on-chain data extraction



The exchanges included in our methodology are:

Exchange	Logo
Crypto.com	crypto.com
Binance	- ♦ BINANCE
Bitfinex	BITFINEX∅
Bittrex	□ BITTREX
BitMax	⊿ BitMax
Bithumb	步 bithumb
Bitstamp	<u>Bitstamp</u>
Gemini	⊕ GEMINI
Huobi	Huobi
Kraken	
KuCoin	I KuCoin
OKEx	♦ OKEX
Liquid	Liquid brown
BitFlyer	bitFlyer
Gate.io	♦ gate.io
Zaif	Z aif
Poloniex	POLONIEX
UPbit	<i>UPbit</i>
BitMEX	!! Bit MEX
Deribit	Deribit "
FTX	∓ FTX
itBit	itBit
HitBTC	нівтс
Bybit	∂ bybit



2. Results

The following tables list the results of calculations for Bitcoin and Ethereum adoption rates as of December 2021.

BTC Calculation Table

Step	Parameter (BTC)	Notation	Result
(1)	User deposit rate	r _{deposit}	17.5%
(2)	Total no. of on-chain overlapping addresses	N on-chain overlapping addresses	65,611
(3)	Total no. of on-chain addresses (selected exchanges)	N exchange total addresses	28,432,206
(4)	No. of on-chain non-overlapping addresses	N on-chain non-overlapping addresses =(3)-(2)	28,366,595
(5)	Weighted-average no. of exchanges per user	k addresses per user	3.36
(6)	Selected exchanges' coverage ratio	r _{total market share}	92%
(7)	Total no. of BTC owners	(1)×(6)	~ 176 Mln



ETH Calculation Table

Step	Parameter (ETH)	Notation	Result
(1)	User deposit rate	r deposit	25.5%
(2)	Total no. of on-chain overlapping addresses	N on-chain overlapping addresses	10,391
(3)	Total no. of on-chain addresses (selected exchanges)	N exchange total addresses	5,434,617
(4)	No. of on-chain non-overlapping addresses	N on-chain non-overlapping addresses =(3)-(2)	5,424,226
(5)	Weighted-average No. of exchanges per user	k addresses per user	3.36
(6)	Selected exchanges' coverage ratio	r total market share	92%
(7)	Total no. of ETH owners	(1)×(6)	~ 23 Mln

Final Aggregation

Step	Estimates	Notation	Result
(1)	BTC owners	N _{BTC owners}	~ 176 Mln
(2)	ETH owners	$N_{\it ETH~owners}$	~ 23 Mln
(3)	BTC & ETH overlap rate	r BTCÐ	23.0%
(4)	Rate of the users own neither BTC nor ETH	r _{BTCÐ}	47.0%
(5)	Exchange adoption rate	r exchange	89%
(6)	Overall crypto population	$\frac{(1)+(2)}{[1+(3)-(4)]\times(5)}$	~ 295 Mln



Trends

Now, we look at how the crypto population has trended in the second half of 2021. We observed that August was an exceptionally strong month with a high crypto user growth rate of 15.2%, and this helped to drive Bitcoin's subsequent stellar performance.

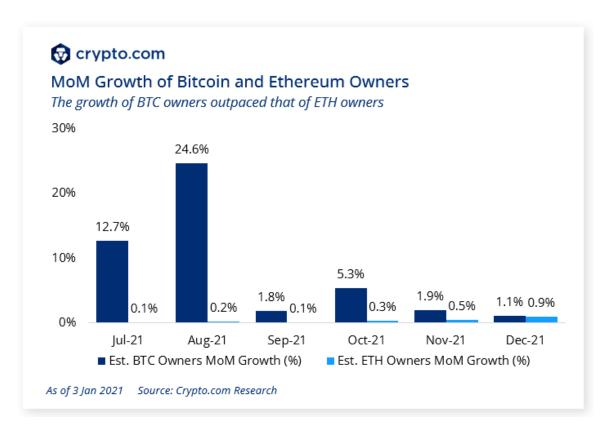




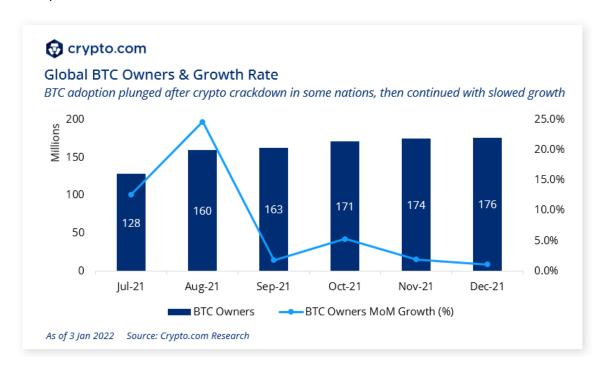


There are several interesting things to note when the data are broken down into Bitcoin and Ethereum users. Bitcoin users grew by 37.5% from 128 million in July to 176 million in December; while around 23 million users held Ethereum and the rate increased by only 1.4% during the period.



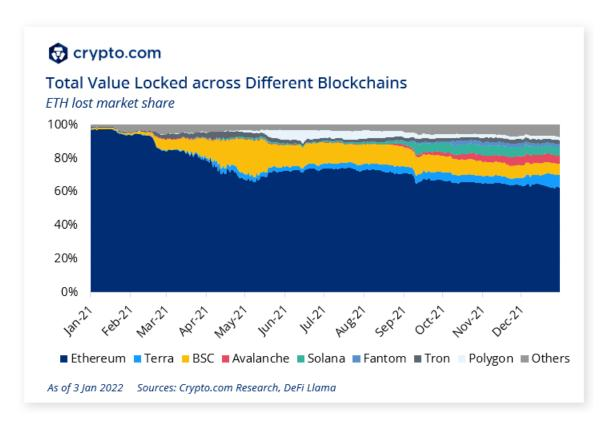


Bitcoin adoption was strong in July and August, boosted by the 'The B Word' event and PayPal's provision of crypto service in the U.K. respectively; while it dropped briefly in September resulting from the restrictions on cryptocurrency trading in some nations. The first U.S. Bitcoin ETF from ProShares then contributed to Bitcoin adoption in October.



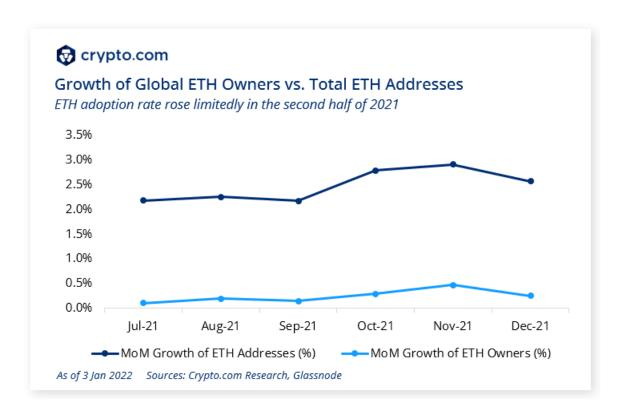


The development of Ethereum's adoption lagged behind Bitcoin's. The number of Ethereum users remained steady at around 23 million and increased by only 1.4% from July to December. The rate was also dwarfed by the overall growth in the first half of 2021 (64%). This may result from the various EVM compatible blockchains, emerging L2 solutions, and bridged assets away from Ethereum to those new blockchains.



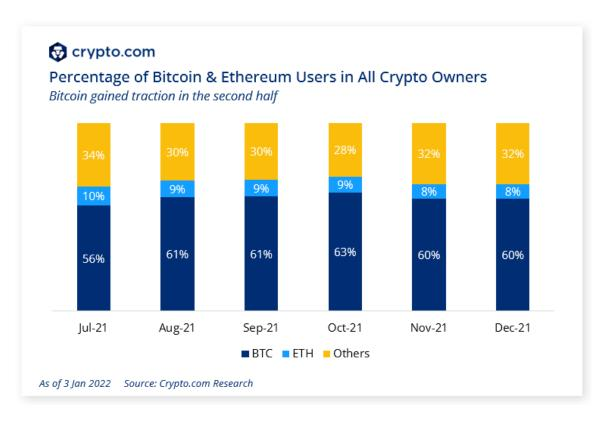
However, the trends of Ethereum adoption was in tandem with the growth of global Ethereum addresses.

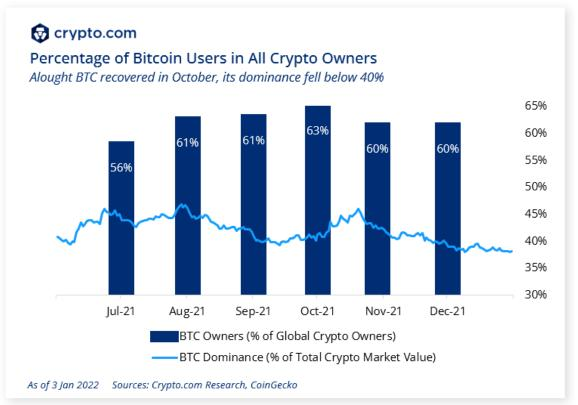




When checking the composition of crypto owners, we found that Bitcoin gained market share from 51% in June to 63% in October (its market share dropped from 67% to 51% in the first half) but decreased again in November, while Ethereum was continuously losing market share this year from 13% in January to 8% in December.







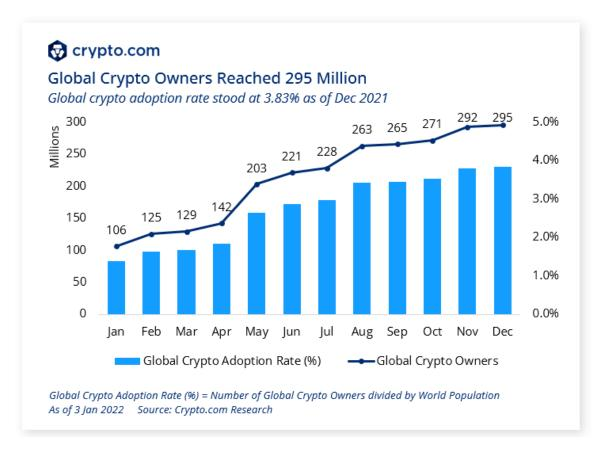


3. Global Crypto Users to Reach 1 Billion by the End of 2022

Nations can no longer afford to ignore the growing push towards crypto by the public. We may in many cases expect a friendlier stance towards the crypto industry:

- We expect developed nations to devise clear legal and taxation frameworks for crypto assets.
- In parallel, more nations facing a highly inflationary economy and depreciating currency may adopt cryptocurrency as legal tender, following the example of El Salvador.

According to our latest research, there were 295 million crypto users worldwide as of 29 December 2021.



In 2021, the number of global crypto owners almost tripled, from 106 million in January to 295 million in December. If we extrapolate a similar rate of increase in 2022, we are on track to reach 1 billion crypto users by the end of 2022.



4. Limitation and Caveats

Our analysis is built on a combination of Bitcoin and Ethereum on-chain data, survey analysis, and Crypto.com's own internal data. While we believe that our updated methodology presents a more accurate estimate than our previous version, it is still subject to the following limitations and caveats:

- Our method assumed that all on-chain users still own crypto today, but it's likely that some may have already sold their holdings.
- We assumed that all the selected exchanges use the same deposit sweeping flows, but we did our best to remove exchanges that use different flows.
- OTC trading and users who have never made on-chain transactions may not be effectively captured.
- Sub-accounts in exchanges may not be accurately reflected.
- Parameters obtained by survey may change over time.
- Since all parameters are at least partially sourced from Crypto.com users (either by survey or internal data), sampling bias is inevitable.
- The result has dependency on the third-party tools and data that we used.



References

- Browne, Ryan. "PayPal crypto service launches in the UK." CNBC, 22 August 2021, https://www.cnbc.com/2021/08/22/paypal-crypto-service-launches-in-the-uk.html.
- Dwyer, Kevin. "The B Word Conference Recap: The Big Message from Elon Musk, Jack Dorsey, Cathie Wood, and More." CoinMarketCap, July 2021, https://coinmarketcap.com/alexandria/article/the-b-word-conference-recap-the-bi g-message-from-elon-musk-jack-dorsey-cathie-wood.
- Hussain, Noor Zainab. "EXCLUSIVE Visa moves to allow payment settlements using cryptocurrency." Reuters, 29 March 2021, https://www.reuters.com/business/autos-transportation/exclusive-visa-moves-allo w-payment-settlements-using-cryptocurrency-2021-03-29/.
- John, Alun, et al. "China's top regulators ban crypto trading and mining, sending bitcoin tumbling." Reuters, 24 September 2021, https://www.reuters.com/world/china/china-central-bank-vows-crackdown-cryptoc urrency-trading-2021-09-24/.
- Mccrank, John. "U.S. futures-based bitcoin ETF rises in first day of trading, bitcoin nears record." Reuters, 19 October 2021, https://www.reuters.com/technology/bitcoin-nears-record-high-ahead-futures-etf-l isting-2021-10-19/.
- Sigalos, MacKenzie. "El Salvador looks to become the first country to adopt bitcoin as legal tender." CNBC, 7 June 2021, https://www.cnbc.com/2021/06/05/el-salvador-becomes-the-first-country-to-adopt -bitcoin-as-legal-tender-.html.
- Wang, Kevin. "Measuring Global Crypto Users: A Study to Measure Market Size Using On-Chain Metrics." Crypto.com, July 2021, https://crypto.com/research/article?category=data&page=on_chain_market_sizing_ july.
- Wang, Kevin. "On-Chain Market Sizing." Crypto.com, June 2020, https://crypto.com/research/article?category=data&page=on-chain-market-sizing.
- Wang, Kevin. "On-Chain Market Sizing (January 2021)." Crypto.com, February 2021, https://crypto.com/research/article?category=data&page=on_chain_market_sizing.





e. contact@crypto.com

© Copyright 2022. For information, please visit crypto.com